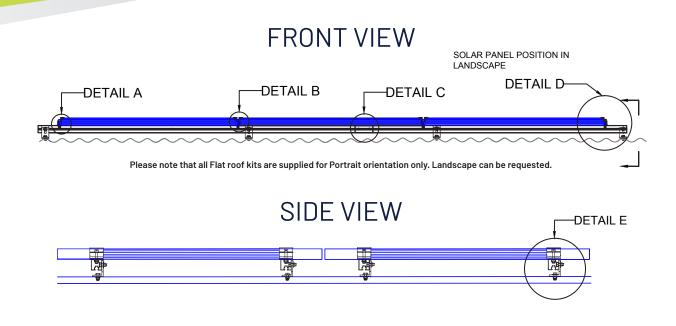
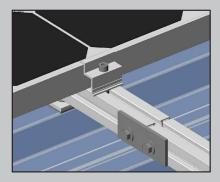


Corrugated Roof Flat application

Across the ribs application



Join plate connection

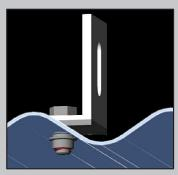


Rivnut fixing and L-Bracket fixing



Top view

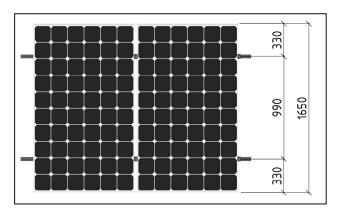
Rivnut fixing and L-Bracket fixing



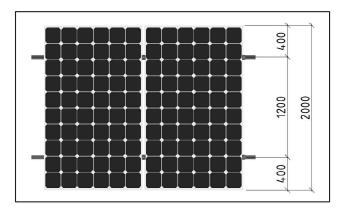
Bottom view

FLAT APPLICATION

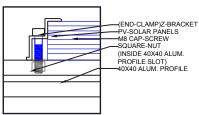
Portrait panel orientation 250W



Portrait panel orientation 300W



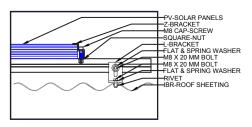
Detail A



End clamp (Z-Bracket) holding panels

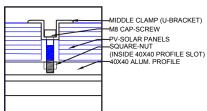
and connecting to Aluminum profile.

Detail D



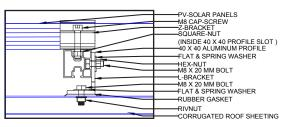
40x40 Aluminum profiles supporting panel connected to roof sheet by an L-Bracket. (Front View)

Detail B



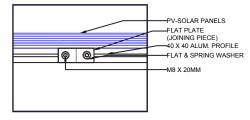
Middle clamp (U-bracket) holding panels and connecting to profile.

Detail E



40x40 Aluminum profiles supporting panel connected to roof sheet by an L-Bracket. (Side View)

Detail C



Two 40x40 Aluminum profiles acting as one joined together by a flat plate.

This is not included in the kit, price is available on request.

